

High Performance Pressure Sensor



The PGP220 series is designed for high accuracy pressure measurements, from -1 up to 600bar and above on request. The sensing element is an advanced piezo-resistive pressure module which together with the latest compensation techniques, provides high performance measurements. It is available with low (millivolt) or high level (Vdc, mA) outputs. In the case of transducers, the built-in electronic ensures a correction of the pressure element while delivering an analogue output. Specified at 1kHz @-3dB (higher on request), signal's bandwidth is not affected by these corrections. Wetted parts being all stainless steel, the sensor is compatible with most media used in Industry, even corrosive ones. High accuracy pressure measurements on test benches is one of the main application for the PGP220 series.

Technical specifications Pressure ranges (FS) ±1bar; -1/+2bar; -1/+3bar; -1/+5bar; 3bar; 5bar; 10bar; 20bar; 40bar; 100bar; 250bar; 400bar; 600bar; ±14.5PSI; -14.5/+30PSI; -14.5/+40PSI; -14.5/+70PSI; 8000PSI; 40PSI; 70PSI; 150PSI; 300PSI; 500PSI; 1500PSI; 3000PSI; 5000PSI Absolute ; Gage Type Type (for ranges > 40 bar) Sealed Gage 150% FS Safe overload 300% FS Burst pressure 8 to 30Vdc Power supply Consumption < 10mA Insulation > 1000 MOhms under 50Vdc at ambient temperature Output at -100%FS (only for ± range) 0.5Vdc 0.5Vdc Output at 0%FS (except ranges ±) Output at 100%FS 4.5Vdc ±50mV Zero and sensitivity settings tolerances

Technical Specifications

Non linearity and hysteresis combined ±0.1% FS

Option: ±0.05% FS

Non repeatability $\pm 0.02\%$ FS typ.

Signal bandwidth 1000Hz @ -3dB

Compensated temperature range 0 to +60°C

Option : -25 to +85°C ; -25 to +125°C (Except M12, 723 Receptacles and PVC Cable)

Operating temperature range -25 to +125°C (-25 to +90°C with M12, 723 Receptacles and PVC Cable)

Combined thermal zero & sensitivity shifts ±0.01% FS/°C

Constant acceleration in linear vibrations ± 0.02% FS/g (frequency 20-2000Hz, 50g max.)

Mechanical shock 100g ½ sinus 1ms

Electrical protection Protected against polarity inversion

EMC protection Compliant to EN61000

Electrical connection DIN 43650 Receptacle - 4 pins

Option: Miniature DIN 43650 mPm Receptacle - 4 pins; Receptacle M12 - 4 pins; Hermetic MIL-C-26482 - 6 pins Receptacle; AWG26, Viton Jacketed Shielded Cable Ø3mm, 4 wires; AWG24 double Shield PVC Cable, 4 wires; Hermetic M12 4 pins Receptacle; Binder 723

Receptacle, 5 pins

Mechanical connection 1/4 Gaz A male ; 1/4 NPT male ; M10x1-4h male with 80° internal cone ; M14x1.5-4h male

Option: 1/2 Gaz A male (Gauge); 1/4 Gaz female; 7/16-20 UNJF-3A male - MS33656-4;

M10x1-4h male 120° cone

Material(s) of wetted parts Steel 316L; Stainless Steel 17-4PH; Stainless steel 15-5PH

Weight < 120g without cable

Enclosure protection IP65 for absolute & sealed gage version

Codification High Performance Pressure Sensor PGP22 20bar 01 **Output Signal** 0.5-4.5Vdc unregulated power supply Material Stainless Steels S Range 20bar Example Type Absolute Α G Gage Sealed Gage SG Mechanical connection M14x1.5-4h male 01 1/2 Gaz A male (Gauge) 06 1/4 Gaz A male 07 1/4 Gaz female 80 7/16-20 UNJF-3A male - MS33656-4 10 1/4 NPT male 13 M10x1-4h male with 80° internal cone 19 M10x1-4h male 120° cone 21 Electrical connection DIN 43650 Receptacle - 4 pins 01 Miniature DIN 43650 mPm Receptacle - 4 pins 02 Hermetic MIL-C-26482 - 6 pins Receptacle 03 Receptacle M12 - 4 pins 07 AWG26, Viton Jacketed Shielded Cable Ø3mm, 4 wires 08/1m AWG24 double Shield PVC Cable, 4 wires 10/1m Hermetic M12 4 pins Receptacle 15 Binder 723 Receptacle, 5 pins 23 Compensated temperature range 0 to +60°C В -25 to +85°C -25 to +125°C (Except M12, 723 Receptacles and PVC Cable) С Non linearity and hysteresis combined ±0.1% FS 2

Combined thermal zero & sensitivity shifts

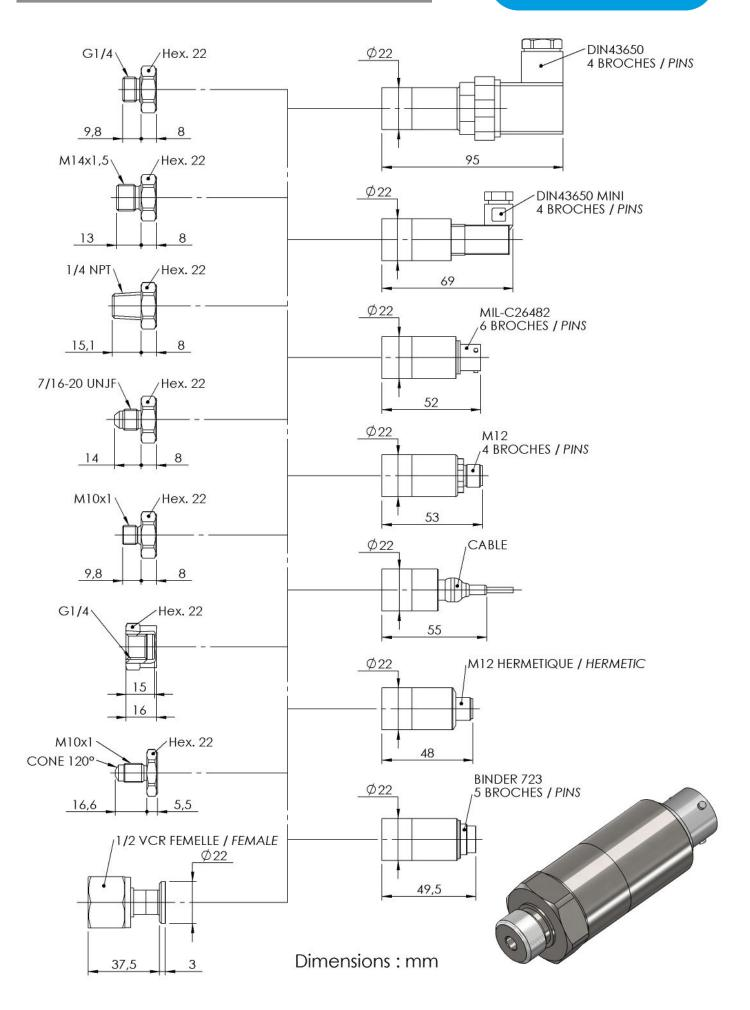
±0.05% FS

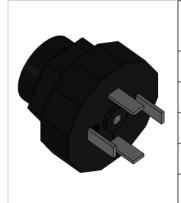
±0.01% FS/°C

4

2

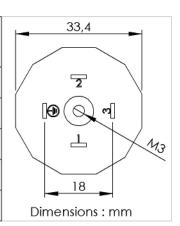
Dimensions PGP227





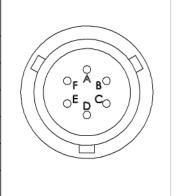
DIN 43650 - 4 PINS

VOLTAGE OUTPUT	PIN
+ EXCITATION	PIN 1
+ SIGNAL	PIN 2
0 VOLT	PIN 3
SENSOR HOUSING	PIN T





MIL-C26482 - 6 PINS		
VOLTAGE OUTPUT	PIN	
+ EXCITATION	PIN A	
+ SIGNAL	PIN B	
0 VOLT	PIN C	
0 VOLT	PIN D	
SENSOR HOUSING	PINS E &F	

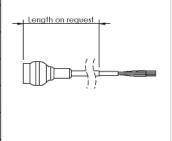




#26 AWG, 4 CONDUCTOR SHIELDED VITON CABLE	
VOLTAGE OUTPUT	CONDUCTOR
+ EXCITATION	RED
+ SIGNAL	GREEN / YELLOW
NC	WHITE
0 VOLT	BLUE / BLACK

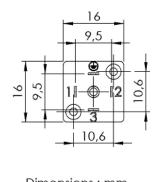
SHIELD

SENSOR HOUSING



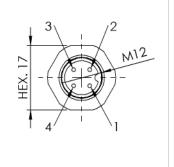


DIN MINIATURE 43650 - 4 PINS	
VOLTAGE OUTPUT	PIN
+ EXCITATION	PIN 1
+ SIGNAL	PIN 2
0 VOLT	PIN 3
SENSOR HOUSING	PIN T





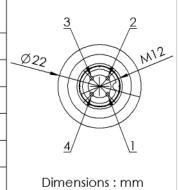
M12 - 4 PINS	
VOLTAGE OUTPUT	PIN
+ EXCITATION	PIN 1
+ SIGNAL	PIN 4
NC	PIN 2
0 VOLT	PIN 3
SENSOR HOUSING	CONNECTOR HOUSING



Dimensions: mm

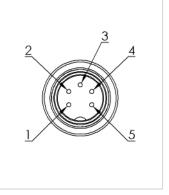


HERMETIC M12 - 4 PINS		
VOLTAGE OUTPUT	PIN	
+ EXCITATION	PIN 1	
+ SIGNAL	PIN 4	
NC	PIN 2	
0 VOLT	PIN 3	
SENSOR HOUSING	CONNECTOR HOUSING	



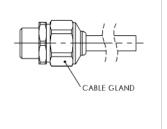


BINDER 723 - 5 PINS	
VOLTAGE OUTPUT	PIN
+ EXCITATION	PIN 3
+ SIGNAL	PIN 2
NC	PIN 4
0 VOLT	PIN 1
NC	PIN 5
SENSOR HOUSING	CONNECTOR HOUSING





#24 AWG, 4 CONDUCTOR, DOUBLE SHIELD PVC CABLE	
VOLTAGE OUTPUT	CONDUCTOR
+ EXCITATION	RED
+ SIGNAL	GREEN
0 VOLT	WHITE
NC	BLACK
SENSOR HOUSING	SHIELD





E.F.E.

L'ESSOR FRANCAIS ELECTRONIQUE 16 Rue Porte a Bateaux - 27540 Ivry-la-Bataille - FRANCE Tel : 33 (0)2 32 22 35 05 - Fax : 33 (0)2 32 36 93 08

www.efe-sensor.com - infos@efe-sensor.com

